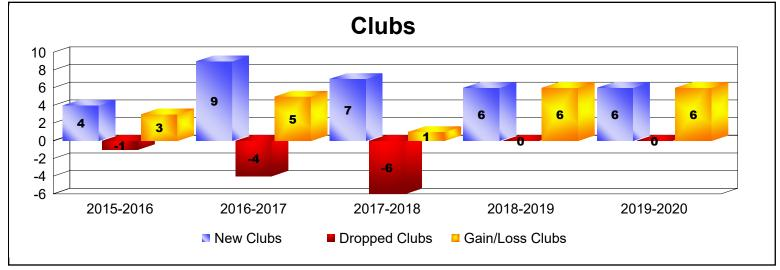
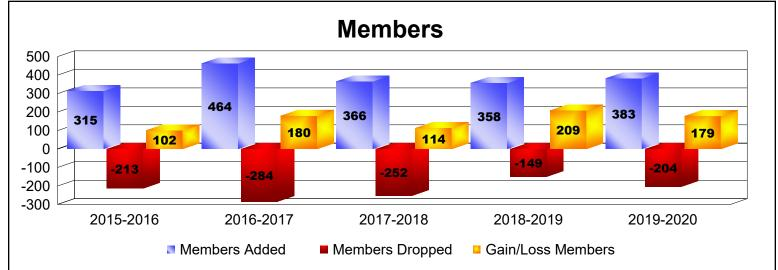
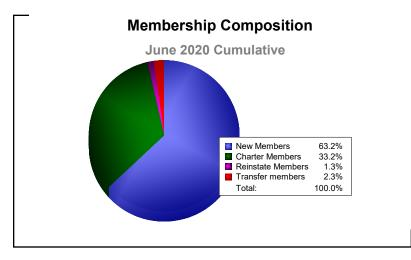
District E 4

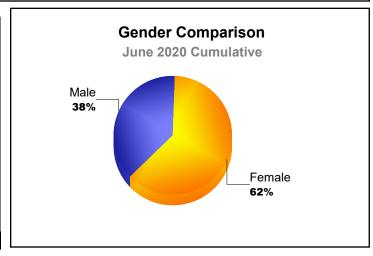
As of June 2020 Cumulative

Year	New Clubs	Dropped Clubs	Gain/ Loss Clubs	New Members	Charter Members	Reinstate Members	Transfer Members	Total Member Added	Total Members Dropped	Gain/ Loss Members
2015-2016	4	-1	3	210	97	4	4	315	-213	102
2016-2017	9	-4	5	210	245	6	3	464	-284	180
2017-2018	7	-6	1	155	206	1	4	366	-252	114
2018-2019	6	0	6	203	150	2	3	358	-149	209
2019-2020	6	0	6	242	127	5	9	383	-204	179
Average	6	-2	4	204	165	4	5	377	-220	157









MBR0065 Page 1 of 1 7/7/2020 3:39:35AM